

Key Features

- Available in various packages
- 100, 350 µm diameters
- High responsivity at 1300 and 1500 nm
- Low capacitance for high bandwidths (to 3.5 GHz)

Overview

This series of high speed InGaAs photodiodes is designed for use in OEM fiber-optic communications systems and high-speed receiver applications including trunk line, LAN, fiber-in-the-loop and data communications. Ceramic sub- mount packages are available for easy integration into high speed SONET, FDDI, data link receiver modules, or as back facet power monitors in laser diode modules.

Available in hermetic TO-18 packages, in connectorized receptacle packages with industry standard FC or SC connectors, or in fibered TO-18 package, these photodiodes are designed to function with either single or multimode fibers. Receptacle packages use a ball-lens TO-18 package to maximize coupling efficiency. All devices are planar passivated and feature proven, high reliability mounting and contacting.

Recognizing that different applications have different performance requirements, Excelitas offers a wide range of customization of these photodiodes to meet your design challenges. Responsivity and noise screening, custom device testing and packaging are among many of the application-specific solutions available

Applications

- Telecommunications
- Instrumentation
- Data transmission
- High speed switching
- Data links and LANs

Table 1 – Mechanical and Optical Characteristics

	C30617	C30618	Unit
Shape	Circular	Circular	
Useful Area	0.008	0.096	mm ²
Useful Diameter	100	350	μm
Package Types ¹	TO-18, Rectangular ceramic, FC, SC receptacle Pigtailed design	TO-18, Rectangular ceramic, FC receptacle	
Window Type	Ball Lens Glass	Flat Glass	

¹ See Figures 5 to 10 for package dimension details.

Table 2 – Ordering Guide

Package Type	C30617	C30618		
TO-18 ball glass lens	C30617BH			
TO-18 flat glass lens	C30617GH	C30618GH		
Rectangular ceramic	C30617ECERH	C30618ECERH		
TO-18 ball lens with FC receptacle	C30617BFCH	C30618BFCH		
TO-18 ball lens with SC receptacle	C30617BSCH			
Pigtailed design	C30617BQC-04-LC/FC			
	(other fiber options available)			

Warranty

A standard 12-month warranty following shipment applies. Any warranty is null and void if the photodiode window has been opened.

Table 4 – Electro-Optical Characteristics (C30617, C30618)

 $T_A = 22^{\circ}C$, @ $V_R = V_{op}$ typical (5V) unless otherwise stated

Parameter	Symbol	C30617		C30618			Unit	
	I	Minimum	Typical	Maximum	Minimum	Typical	Maximum	
Operating Voltage	V _{op}		5			5		V
Breakdown Voltage	V _{br}	25	100		25	80		V
Responsivity at 1300 nm TO-18 ceramic FC/SC receptacle ¹		0.80 0.65	0.90 0.75		0.80 0.65	0.90 0.75		A/W
Responsivity at 1550 nm TO-18 ceramic FC/ SC receptacle ¹		0.85 0.70	0.95 0.80		0.85 0.70	0.95 0.80		A/W
Dark Current	i _d		<1.0	2.0		<1.0	5.0	nA
Spectral Noise Current (10KHz, 1.0 Hz)	i _n		<0.02	0.15		<0.02	0.20	pA/√Hz
Capacitance $V_R = 5V$ $V_R = 25V$	С		 0.45	1.0 		 3.7	6.0 	pF
Rise Time	t _r		0.07	0.5		0.5	1.0	ns
Fall Time	t _f		0.07	0.5		0.5	1.0	ns
Bandwidth (-3 _{dB} , R _L = 50Ω)	BW		3.5			0.75		GHz
Maximum Forward Current				10			10	mA
Power Dissipation				100			100	mW
Storage Temperature ²		-60		125	-60		125	°C
Operating Temperature ²		-40		125	-40		125	°C

¹ Coupled from 62.5 μm, 0.28NA, graded index multi-mode fiber using 1300 nm SLED source.
² Maximum storage and operating temperature of connectorized/receptacle devices is +85°C.

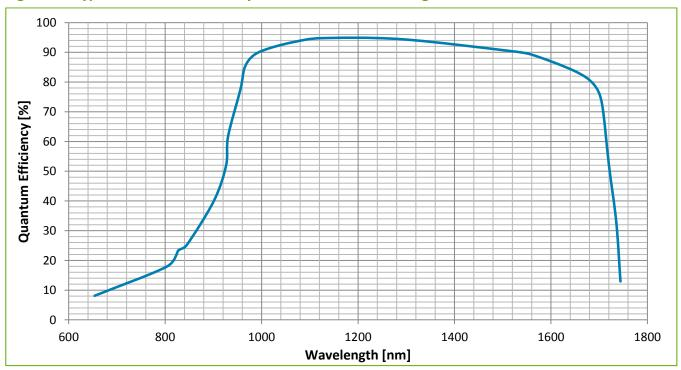
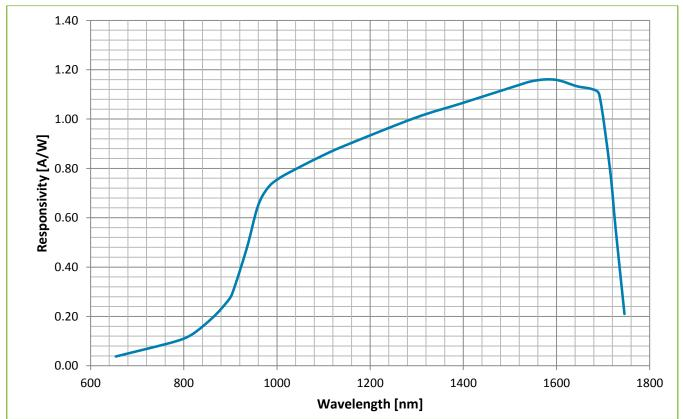




Figure 2 – Typical Responsivity as a function of Wavelength



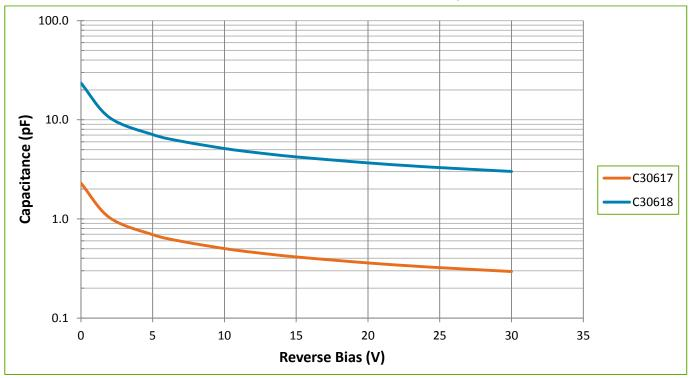
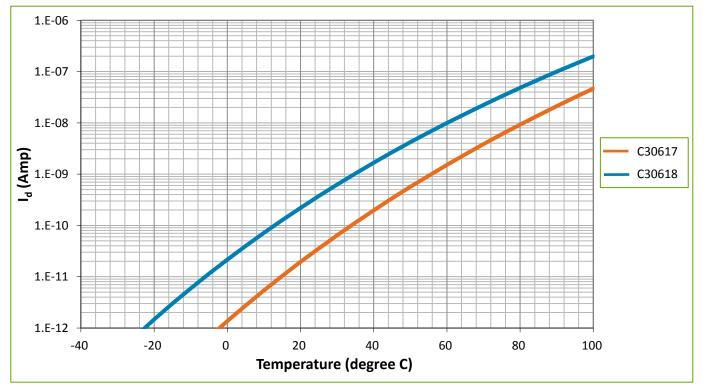
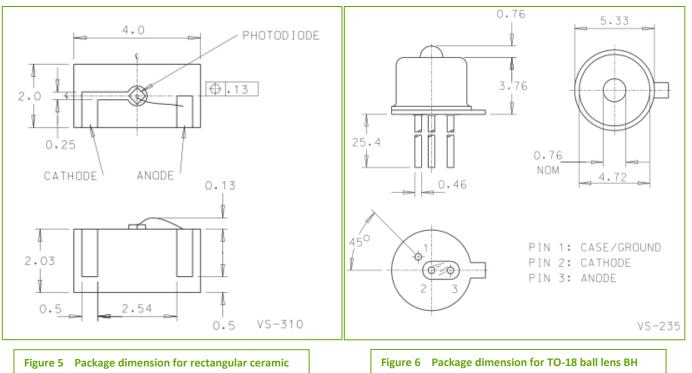


Figure 3 – Typical Capacitance as a function of Operating Voltage, V_{op}

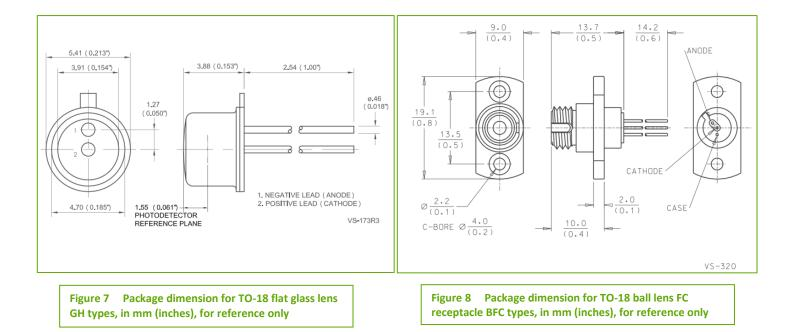


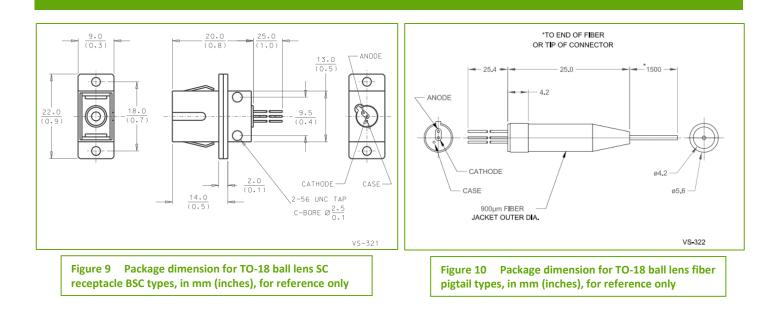




ECERH types, in mm, for reference only

types, in mm, for reference only





RoHS Compliance

These InGaAs PIN Photodiodes are designed and built to be fully compliant with the European Union Directive 2011/65/EU – Restriction of the use of certain Hazardous Substances (RoHS) in Electrical and Electronic equipment.



About Excelitas Technologies

Excelitas Technologies is a global technology leader focused on delivering innovative, customized solutions to meet the lighting, detection and other high-performance technology needs of OEM customers.

Excelitas has a long and rich history of serving our OEM customer base with optoelectronic sensors and modules for more than 45 years beginning with PerkinElmer, EG&G, and RCA. The constant throughout has been our innovation and commitment to delivering the highest quality solutions to our customers worldwide.

From aerospace and defense to analytical instrumentation, clinical diagnostics, medical, industrial, and safety and security applications, Excelitas Technologies is committed to enabling our customers' success in their specialty end-markets. Excelitas Technologies has approximately 5,000 employees in North America, Europe and Asia, serving customers across the world.

Excelitas Technologies 22001 Dumberry Road Vaudreuil-Dorion, Quebec Canada J7V 8P7 Telephone: (+1) 450 424 3300 Toll-free: (+1) 800 775 6786 Fax: (+1) 450 424 3345 detection@excelitas.com

GmbH & Co. KG Wenzel-Jaksch-Str. 31 D-65199 Wiesbaden Germany Telephone: (+49) 611 492 430 Fax: (+49) 611 492 165 detection.europe@excelitas.com

Excelitas Technologies

Excelitas Technologies Singapore, Pte. Ltd. 8 Tractor Road Singapore 627969 Telephone: (+65) 6775 2022 (Main number) Telephone: (+65) 6770 4366 (Customer Service) Fax: (+65) 6778-1752 detection.asia@excelitas.com



For a complete listing of our global offices, visit www.excelitas.com/locations © 2015 Excelitas Technologies Corp. All rights reserved. The Excelitas logo and design are registered trademarks of Excelitas Technologies Corp. All other trademarks not owned by Excelitas Technologies or its subsidiaries that are depicted herein are the property of their respective owners. Excelitas reserves the right to change this document at any time without notice and disclaims liability for editorial, pictorial or typographical errors.